




# Pressure & Temperature Calibration Equipment









## ADDITEL CORPORATION

Additel Corporation is one of the leading worldwide providers of pressure calibration tools. We are dedicated to designing, manufacturing, and delivering the highest quality test tools and portable calibrators for the process and calibration industries. For many years Additel has successfully developed pressure controlers, automated pressure calibrators, digital pressure test gauges, digital pressure calibrators, pressure test and calibration pumps, and multifunction process calibrators. Additel products are currently used in over 80 countries worldwide.

Product quality and customer service along with innovative engineering have been our top priorities and will continue to be our guiding principles going forward. We are committed to customer satisfaction through quality products, competitive pricing, unmatched services/ technical support and continued introduction of new and innovative products.

Phone: 714-998-6899 Fax: 714-998-6999 Email: sales@additel.com

#### **Corporate Headquarters**

#### Salt Lake City Office

Additel Corporation 2900 Saturn Street #B Brea, CA 92821, USA

#### **European Office**

Additel Corporation Holkebjergvej 79 5250 Odense, Denmark Additel Corporation 1364 West State Rd Suite 101 Pleasant Grove, UT 84062, USA

#### Asia Office

Additel Corporation Bldg 5, No. 3 Fengxiu Middle Road, Haidian, Beijing, 100094, China

## **Multifunction Process Calibrators**



## **Selection Guide**

Models	Additel 209 Loop Calibrator	Additel 210 Loop Calibrator	Additel 220 Multifunction Loop Calibrator	Additel 221A Multifunction Temperature Calibrator	Additel 222A Multifunction Process Calibrator	Additel 223A Documenting Process Calibrator	
Measure							
Voltage(mV)			±300 mV	±75 mV	±75 mV	±75 mV	
Voltage(V)	0 to 30 V	0 to 30 V	±60 V	±30 V	±30 V	±30 V	
Current (mA)	0 to 24 mA	0 to 24 mA	±30 mA	±30 mA	±30 mA	±30 mA	
Resistance(ohm)			0 to 2,000 Ω	0 to 4,000 Ω	0 to 4,000 Ω	0 to 4,000 Ω	
Frequency(Hz)				1 to 50,000 Hz	1 to 50,000 Hz	1 to 50,000 Hz	
Pulse				0 to 999,999	0 to 999,999	0 to 999,999	
Limit Switch			3 to 24V	3 to 24V	3 to 24V	3 to 24V	
Pressure					•[1]	•[1]	
Source / Simulate							
Voltage(mV)			-10 to 200 mV	-10 to 75 mV	-10 to 75 mV	-10 to 75 mV	
Voltage(V)			0 to 12 V	0 to 12 V	0 to 12 V	0 to 12 V	
Current (mA)	0 to 24 mA	0 to 24 mA	0 to 22 mA	0 to 22 mA	0 to 22 mA	0 to 22 mA	
Resistance(ohm)				1 to 4,000 Ω	1 to 4,000 Ω	1 to 4,000 Ω	
Frequency(Hz)				0 to 50,000 Hz	0 to 50,000 Hz	0 to 50,000 Hz	
Pulse				0 to 999,999	0 to 999,999	0 to 999,999	
DC 24 V	•	•	•	•	•	•	
Record							
Scaling			•	•	•	•	
Min/Max/Avg/Tare			•				
Hold			•				
As found/ As left			•	•	•	•	
On-demand logging			•	•	•	•	
Upload data to PC				•	•	•	
Features		<u>'</u>					
24V loop supply			•	•	•	•	
Ramp/ Step			•	•	•	•	
Simulate Transmitter				•	•	•	
RTD				11 types <sup>[2]</sup>	11 types <sup>[2]</sup>	11 types <sup>[2]</sup>	
Thermocouple				13 types <sup>[3]</sup>	13 types <sup>[3]</sup>	13 types <sup>[3]</sup>	
HART communication			•[4]			•	
Documenting				•	•	•	
Warranty	3 years	3 years	3 years	3 years	3 years	3 years	
NIST traceable calibration	•	•	•	•	•	•	
See Page	P47	P47	P49	P51	P51	P51	

[1] Additel 160A External Pressure Module required

[2] RTD Includes Pt10(385), Pt100(385), Pt100(3916), Pt100(3926), Pt500(385), Pt1000(385), Cu10(427), Cu50(428), Cu100(428), Ni100(617), Ni120(672), Ni1000 and customized

[3] Thermocouple Includes S, R, B, K, N, E, J, T, C, D, G, L, U

[4] Built-in  $250\Omega$  resistor for HART communications.

## Additel 209 and 210 Series Loop Calibrator



- Accuracy to 0.01% of reading
- Small and rugged handheld design
- Measure, source, or simulate loop current
- Measure DC volts
- Simultaneously mA and % span display
- Switch functionality
- Selectable ramp and step functions
- Easy to read display and user interface
- HART 250Ω resistor in series with 24V loop



#### **OVERVIEW**

The new Additel 209 and 210 loop calibrator series combine ease of use and functionality, making them the ideal tools to troubleshoot your process loop. The ADT209 has an accuracy of 0.03% of reading whereas the ADT210 holds an accuracy of 0.01% of reading. If you want to source, simulate or simply measure, the Additel Loop calibrator series will fit your need. The ADT209 and ADT210 allow for measurement of current, voltage and a switch. You can also simulate or source mA or a process transmitter. With a push of a button, you can switch to zero and span values, auto ramp, and auto step throughout the range. Each loop calibrator has a large, easy to read screen which simultaneously displays the measurement with the % of span.

#### **ELECTRICAL MEASURE SPECIFICATIONS**

	Range	Resolution	ADT209 Accuracy	ADT210 Accuracy	
Voltage DC <sup>1</sup>	0 to 30 V	1 mV	0.03%RD + 2mV	0.01%RD + 2mV	
Current DC <sup>2</sup>	0 to 24 mA	1 µA	0.03%RD + 2μA	0.01%RD + 2µA	
Switch test	Input resistance more than 500 M $\Omega$ Trigger level: low level <0.3V; high level: >2V				

[1] 1MΩ input resistance

[2] Loop transmitter current measure: 700Ω maximum

#### **ELECTRICAL SOURCE SPECIFICATIONS**

	Range	Resolution	ADT209 Accuracy	ADT210 Accuracy	
Current DC	0 to 24 mA	1 μA 0.03%RD + 2μA 0.01%		0.01%RD + 2µA	
Source mode	700Ω/20 mA maximum				
Sink mode	External loop voltage nominal 24V, maximum 30V, minimum 12V				





#### **GENERAL SPECIFICATIONS**

Voltage limit	30V between terminals or between terminals and ground
Measurement Functions	Auto step, auto ramp, span step
Display	VA LCD display. 2.04 x 2.04 in (52 x 52 mm)
Loop power	24V
Over-voltage protection	30V DC (240V AC)
Overload current protection	33 mA DC
Storage temperature	-20°C to 70°C
Working Environment	-10 to 50°C, 95%RH
Working Altitude	<3,000 m
Vibration/shock	Random 2G 5 to 500Hz 1 meter drop
Power	One 9V alkaline battery (ANSI/NEDA 1604A or IEC) DC9V optional adapter available
Battery life (typical)	Output mode: 18 hours (12 mA/500Ω) Measure mode: 50 hours
Size (LxWxH)	163 x 83 x 41 mm
Weight	350 g
Calibration Certification	NIST-traceable certificate of calibration with data
Compliance Certification	ADT209: CSA, CE, DNV ADT210: CSA, CE, DNV
Warranty	3 years

### **ORDERING INFORMATION**

Model Number

ADT209	

ADT210

#### Accessories included

9024	Test lead set	1 set
	Alligator clips	2 pcs
	User manual	1 pc
	9V Alkaline battery	1 pc

#### Optional Accessories

9812 110V/220V external power adapter (DC 9V)

## Additel 220 Multifunction Loop Calibrator

- Measure and source loop current, mV, and V
- Measure and source simultaneously
- Loop Continuity Test capability
- 24V loop supply with simultaneous current measurement
- 3 year warranty

Distributor Indonesia PT TRIWI PUTRA JAYA Taman Surya 3 Blok H7 No. 16-17, JL Daan Mogot Jakarta 11830, Indonesia T+62.21:5411493 H+62-818 920 386 +62-822 9908 5294 +62-818 920 386 +62-822 9908 5294 M+62-818 920 386 +62-822 9908 5294 M+62-818 920 386 +62-822 9908 5294 M+62-818 920 386 H=62-822 9908 5294 H=62-818 920 386 H=62-818 920 386 H=62-822 9908 5294 H=62-824 9908 5294 H=62-824 990



**\ddite** 

#### **OVERVIEW**

The 220 is a highly integrated loop calibrator featuring several patented technologies. The calibrator is an ultra-compact, rugged, and best of all, easy to use hand-held device that will source, simulate and measure loop current, mV/V, Loop Continuity Test, and also perform switch testing. Its smart phone-like menu and interface makes it simple and easy to use. The 220 is ideal for calibrating, maintaining, and troubleshooting various loop devices in the field.

#### **FEATURES**

Measuring and sourcing loop current, mV and V

Measures loop current up to 30mA with 0.1  $\mu A$  resolution Measures voltage signals up to 60 V, and mV signals up to 300 mV

Sources/sink loop current, mV and V

24V loop power supply with simultaneous current measurement

Simultaneous dual reading capability

Capture switch

Data statistics and analysis

Display max, min, peak-to-peak, average, and percentage simultaneously

Convert data to a real physical value through re-scaling function

- On-demand logging
   High-capacity storage with up to twenty thousand records
   On-line view, index, analyze, auto-curve, and list the data
- Various sources and converting mode Support linear, flow, valve, and 25% stepping source Auto-source of ramping and stepping Gauge span examination
- "As Cal" on-site calibration tools

Four on-site calibration tools preset: loop indicator, sensor/transmitter, signal isolator/converter, and limit alarm/switch

- Support 2W transmitter connection
- Multi lingual interface
   English, Simplified Chinese
- Convenient tools
- Calculator, thermocouple converter, HOLD screen lock
  Display rate
  - 4 readings/second

#### Easy to use

Smartphone-like menu and interface make the operation simpler and easier Ultra-compact, size 3.9" x 7.6" x 2.0" (100mm x 192mm x 52mm), and weight 1.6 lb (0.7 kg) One hand operation

- Snapshot
  - Save and manage up to 100 snapshots
- Display

3.5 inch TFT color screen

4, 5, or 6 digits adjustable display

Rugged

Rugged design for harsh environments. Passed a 1-meter drop test

Three years warranty for the 220, and one year for the battery pack

#### Misuse protection and Electrical isolation

Up to 30V voltage on any two sockets and up to 1A current on current sockets will not damage the calibrator. The calibrator will return to normal condition as soon as the voltage or current is removed. Measuring, sourcing and loop power circuits are electrically isolated each other.

Rechargeable battery

Rechargeable Li-ion battery for 15 hours uninterrupted use.

Battery life will be reduced when 24V is applied. The rechargeable battery is replaceable.

- NIST Traceable Calibration with data
- Firmware upgrade
  - Support firmware upgrade when available
- Warranty: 3 years

## Additel 220 Multifunction Loop Calibrator



#### **APPLICATIONS**

The 220 loop calibrator is a process tool for measuring, sourcing and simulating mA, mV and V, captures switch values and provides 24V loop power. It is a high performance solution for calibration, repair and maintenance of various loops devices, Loop Continuity Test, and switch capture.

#### **SPECIFICATIONS**

#### Electrical Specifications

Measurement Accuracy					
	Range	Resolution	Accuracy		
Valtara DC	-300.000 to 300.000 mV	1µV	0.01%RD+15µV		
Voltage DC	-60.0000 to 60.0000 V	0.1mV	0.01%RD+3mV		
Current DC	-30.0000 to 30.0000 mA	0.1µA	0.01%RD+1.5µA		
Loop Continuity	0 to 2000.0 ohm 0.1Ω 0.02%RD+0.2Ω				
Switch Test	For the contact with potential, the voltage within the range 3V to 24V.				

### Source Accuracy

obuice Accuracy				
Voltage DC	-10.00 to 200.00 mV	0.01mV	0.02%RD+10.5µV	
	0 to 12.000 V	1mV	0.02%RD+0.6mV	
Current DC	0 to 22.000 mA	1µA	0.02%RD+1.1µA	
DC24V	N/A	N/A	0.5V	

#### General Specifications

Environmental Specifications				
Operating	•			
Temperature	-10°C to 50°C			
Storage Temperature	-20°C to 60°C			
Humidity	<90%, non-condensing			
Safety Specificatio	ns			
Compliance	CE Mark			
Protection Level	IP30			
Mechanical Specifi	Mechanical Specifications			
Display	3.5 inch TFT color screen			
Electrical Connection	Ø4mm sockets and flat mini-jack thermocouple socket			
RS232 Interface	Standard RS232-DB9 socket			
Size	3.9" x 7.6" x 2.0" (100mm x 192mm x 52mm)			
Weight	1.6 lb (0.7 kg)			
Power Supply	Polymer Li-ion rechargeable battery,or 10V DC adaptor			
Battery	Rechargeable Li-ion battery (included)			
Battery Life	15 hours uninterrupted use Battery life will be reduced when 24V is applied			
Battery Charge 110V/220V external power adapter (included)				
_ook us up on www.additel.com or call today (1)714-998-6899				

## ORDERING INFORMATION

Model Number ADT220

Accessories (included)			
9816-X	110V/220V external power adapter	1 pc	
9712	Chargeable Li-ion battery	1 pc	
9022	Test leads	2 sets(4 pcs)	
9020	Short circuit cable	1 sets(2 pcs)	
	User Manual	1 pc	
	NIST traceable calibration certificate	1 pc	

\* Additel/Land software could be downloaded for free at www.additel.com

Optional Accessories			
Model number	Description		
9050	USB to RS232 (DB-9 Male) Adapter		
9050-EXT	RS 232 (DB9/M) extension cable, 9 feet		
9712	Spare chargeable Li-ion battery for multifunction calibrator		
9816	110V/220V external power adapter		
9906	Carrying case for multifunction calibrator		

## Additel 221A, 222A & 223A Multifunction Documenting Process Calibrators

- Sourcing, simulating and measuring pressure, temperature and electrical signals
- Smartphone-like menu and interface for simple operation
- HART Communication capability (223A)
- The internal cold junction compensation sensor can be recalibrated at the ice point
- Ultra-compact, 3.9" x 7.6" x 2.0", and 1.6 lb (0.7 kg)



#### **OVERVIEW**

This series of highly integrated multifunction calibrators feature several patented technologies. These are an ultracompact, rugged, and easy to use hand-held device for sourcing, simulating and measuring pressure, temperature, and electrical signals. Their smartphone-like menu and interface make the operation simple. Automation and documentation capabilities make the these calibrators a turnkey solution.

Distributor Indonesia

PT TRIWI PUTRA JAYA Taman Sunya 3 Blok H7 No. 15-17, Jl.Daan Mogot - Jakarta 11830, Indonesi T +62-21. 5417194 F+62-21-541463

#### Additel 221A

The Additel 221A is very unique to the multifunction temperature calibrator market. Not only does it provide you with the ability to source, simulate and measure temperature and electrical functions but it also incorporates full documenting capability and many other solutions other competitors do not provide. As a standalone device, you can create tasks, run tests and store the results. With the use of Additel/Land Software or Additel/Cal software, all saved tasks and data can be downloaded and managed. With it's unique internal cold junction compensation sensor, cold junction compensation is very simple and easy.

#### Additel 222A

The Additel 222A Multifunction Process Calibrator takes all the functionality of the 221A and adds the ability to measure and source pressure using the ADT160A Intelligent Pressure Modules. With calibration characteristics programmed directly into the ADT160A pressure modules, you can simply connect them to the 222A and it will automatically recognize and display the module as the source or measure pressure. For ultimate convenience, the 222A allows for modules to be "hot swapped" with a simple connection at the top of the module.

#### Additel 223A

The 223A has all the capability of the 221A and 222A and HART Communication in one small, easy-to-use package. The 223A has a full HART library that allows for the reading of HART-smart devices and also the capability to write to devices. Combined with full task automation and documentation, the 223A is an ideal tool to accomplish many of your important calibration tasks.

#### **FEATURES**

Sourcing, simulating and measuring temperature and electrical signals

Sources and measures mV, mA, ohms, RTDs, thermocouples, frequency, and pulses

Simulates and measures 13 thermocouples and 11 RTDs to calibrate transmitters

Measures and sources pressure using Additel 160A series Intelligent Digital Pressure Modules from -15 psi to 10,000 psi (-1 bar to 700 bar)

24V loop power supply

Simultaneous dual reading capability

- Automatic switch test
- Supports square root transmitter

Pulse frequency output for the calibration of flow totalizer **Easy to use** 

Smartphone-like menu and interface make the operation simpler and easier

Ultra-compact, size 3.9" x 7.6" x 2.0" (100mm x 192mm x 52mm), and weight 1.6 lb (0.7 kg)

One handed operation

# Calibrated cold junction compensation (Patented) Cold junction equalizing block in the calibrator A calibrated PRT element with flexible leads is installed

in the equalizing block for thermocouple cold junction compensation

This PRT element can be pulled out from the calibrator and re-calibrated and corrected at the ice point

Documenting and automated procedure capability Manage the information of the device under test. Set up automated calibration procedures, and 223A performs the test, calculates the errors, displays and/ or stores the results in the memory, and highlights the out-of-tolerance points.

As-found and As-left functions allow recording and documenting results for quality control. Download tasks and upload the results.

Snapshots allow you to capture and save data.

NIST traceble calibration with data

Look us up on www.additel.com or call today (1)714-998-6899



#### Built-in temperature readout

CVD coefficients of a calibrated PRT can be input into the calibrator for accurate temperature measurement.

Multi lingual interface

English, German, French, Italian, Spanish, Portuguese, Simplified Chinese

(Traditional Chinese, Japanese and Russian are available per request)

- Build-in unit conversion tool Build-in converters for pressure units, temperature units, temperature vs. resistance (RTDs), and temperature vs millivolt (thermocouples)
- Warranty: 3 years

#### **SPECIFICATIONS**

#### Electrical Specifications

Measurement Accuracy				
		Range	Resolution	Accuracy
Voltage DC		±75.0000 mV	0.1µV	0.01%RD + 3.75 μV
voltag	ebc	±30.0000 V	0.1 mV	0.01%RD + 1.5 mV
Currer	nt DC	± 30.0000 mA	0.1µA	0.01%RD + 1.5 μA
	Two-wire	0 to 400.000 Ω	1mΩ	0.02%RD + 0.02 Ω
	Three-wire	0 to 400.000 Ω	1mΩ	0.02%RD + 0.02 Ω
Resistance	Four-wire	0 to 400.000 Ω	1mΩ	0.01%RD + 0.02 Ω
nesistance	Two-wire	0 to 4000.00 Ω	10mΩ	0.02%RD + 0.2 Ω
	Three-wire	0 to 4000.00 Ω	10mΩ	0.02%RD + 0.2 Ω
1	Four-wire	0 to 4000.00 Ω	10mΩ	0.01%RD + 0.2 Ω
Frequ	ency	1 to 50000.0 Hz	0.1Hz	0.005%RD + 1 Hz
Pul	se	0 to 999999	1	N/A
Limit S	witch	For the contact w range 3V to 24V.		I, the voltage within the
Source Accuracy				
Voltage DC	-10.00	0 to 75.000mV	1µV	0.02%RD + 4.25 μV
vollage DC	0 tc	12.0000 V	0.1mV	0.02%RD + 0.6 mV
Current DC	0 to	22.000 mA	1µA	0.02%RD + 1.1 μA

voltage DC	0 to 12.0000 V	0.1mV	0.02%RD + 0.6 mV
Current DC	0 to 22.000 mA	1µA	0.02%RD + 1.1 μA
Resistance	1 to 400.00 Ω	10mΩ	0.02%RD + 0.02 Ω
nesistance	1 to 4000.0 Ω	100mΩ	0.03%RD + 0.4 Ω
Frequency	0 to 50000.0 Hz	0.1Hz	0.005%RD + 1 Hz
Pulse	0 to 999999	1	N/A
DC24V	N/A	N/A	0.5V

#### General Specifications

Environmental Speci	Environmental Specifications				
Operating Tempe	rature	-10°C to 50°C			
Storage Tempera	ature	-20°C to 60°C			
Humidity		<90%, non-condensing			
Safety Specifications	;				
European Compl	iance	CE Mark			
Mechanical Specifica	tions				
Display		3.5 inch TFT color screen			
<b>Electrical Connection</b>	Ø4mm s	ockets and flat mini-jack thermocouple socket			
RS232 Interface		Standard RS232-DB9 socket			
Size	3.9"	x 7.6" x 2.0" (100mm x 192mm x 52mm)			
Weight		1.6 lb (0.7 kg)			
Power Supply	Polymer	Li-ion rechargeable battery, or 10V DC adaptor			
Battery	F	Rechargeable Li-ion battery (included)			
Battery Life		hours uninterrupted use ttery life will be reduced when 24V is applied			
Battery Charge	110	V/220V external power adapter (included)			

#### Pressure Specification(222A & 223A)

The 160A series Intelligent Digital Pressure Modules are available for gauge, vacuum and absolute pressure from -15 psi to 10,000 psi (-1 bar to 700 bar). Accuracy from 0.02% FS includes operation over 14°F to 122°F (-10°C to 50°C), one year stability and calibration uncertainty. For detail specification refer to pressure modules datasheet.

- HART Communication capability (223A) Support HART<sup>®</sup> instrumentation
- Display
  - 3.5 inch TFT color screen
- Misuse protection

Up to 30V voltage on any two sockets and up to 1A current on current sockets will not damage the calibrator. The calibrator will return to normal condition as soon as the voltage or current is removed.

#### Rechargeable battery

Rechargeable Li-ion battery for 15 hours uninterrupted use.

Battery life will be reduced when 24V is applied. The rechargeable battery is replaceable.

#### Temperature Specification

Thermocouple Measurement and Source Accuracy								
Measure	Standard	Tamman		Accura	cy (°C)			
and Simulate	Standard	rempera	iture Range (°C)	Measure	Source			
			-50 to400	1.0	1.1			
S	IEC 584	-50 to 1768	400 to 1000	0.6	0.6			
		1700	1000 to1768	0.7	0.8			
			-50 to 200	1.4	1.4			
R	IEC 584	-50 to 1768	200 to 500	0.6	0.6			
			500 to 1768	0.6	0.7			
			50 to 450	3.8	3.8			
В	IEC 584	0 to 1820	450 to 800	0.9	0.9			
			800 to 1820	0.6	0.7			
			-250 to -200	1.0	1.1			
к	IEC 584	-270 to	-200 to -100	0.4	0.5			
ĸ	IEC 584	1372	-100 to 600	0.3	0.3			
			600 to 1372	0.4	0.5			
		-270 to 1300	-250 to -200	1.5	1.6			
Ν	IEC 584		-200 to -100	0.5	0.6			
			-100 to 1300	0.4	0.5			
		-270 to 1000	-250 to -200	0.6	0.7			
	IEC 584		-200 to -100	0.3	0.3			
Е			-100 to 0	0.2	0.2			
			0 to 700	0.2	0.3			
			700 to 1000	0.2	0.4			
	150 504	-270 to	-210 to -100	0.3	0.3			
J	IEC 584	1200	-100 to 1200	0.3	0.4			
			-250 to -200	0.8	0.9			
т	IEC 584	-270 to 400	-200 to 0	0.4	0.4			
		400	0 to 400	0.2	0.2			
			0 to 1000	0.5	0.5			
С	ASTM E988	0 to 2315	1000 to 1800	0.7	0.9			
	2000		1800 to 2315	1.0	1.4			
			0 to 100	0.5	0.5			
_	ASTM		100 to 1100	0.4	0.5			
D	E988	0 to 2320	1100 to 2000	0.6	0.9			
			2000 to 2320	0.9	1.3			
			0 to 200	2.4	2.4			
<u> </u>	ASTM	o	200 to 400	0.5	0.5			
G	E1751	0 to 2315	400 to 1400	0.4	0.5			
			1400 to 2315	0.7	1.0			
			-200 to -100	0.2	0.3			
L	DIN43710	-200 to 900	-100 to 400	0.2	0.2			
		300	400 to 900	0.2	0.3			
	DINIAGTIC	-200 to	-200 to 0	0.4	0.4			
U	DIN43710	600	0 to 600	0.2	0.3			

\*Accuracy with external cold junction; for internal cold junction add  $0.1^{\circ}C$  (k=2)



#### **SPECIFICATIONS**

Measurement Accuracy								
Measure and Simulate	Standard	т	emperature Range (°C)		Accuracy (°C)			
	Standard		emperature nange ( O)	Measure (2W/3W)	Measure (4W)	Source		
			-100 to 200	0.65	0.60	0.65		
Pt10(385)	IEC 751	-200 to 850	200 to 600	0.82	0.72	0.82		
			600 to 850	0.96	0.82	0.96		
			-100 to 200	0.15	0.1	0.15		
Pt100(385)	IEC 751	-200 to 850	200 to 600	0.26	0.16	0.26		
			600 to 850	0.34	0.20	0.34		
			-100 to 200	0.15	0.1	0.15		
Pt100(3916)	JIS 1604	-200 to 850	200 to 600	0.26	0.16	0.26		
			600 to 850	0.33	0.20	0.33		
	Minco Application Aid #18	-200 to 850	-100 to 200	0.15	0.1	0.15		
Pt100(3926)			200 to 600	0.26	0.16	0.26		
			600 to 850	0.33	0.20	0.33		
	IEC 751	-200 to 850	-100 to 200	0.20	0.16	0.36		
Pt500(385)			200 to 600	0.32	0.22	0.54		
			600 to 850	0.40	0.27	0.67		
		-200 to 850	-100 to 200	0.1	0.05	0.25		
Pt1000(385)	IEC 751		200 to 600	0.2	0.10	0.42		
			600 to 850	0.27	0.14	0.54		
Cu10(427)	Minco Application Aid #18	-100 to 260	-100 to 260	0.61	0.56	0.61		
Cu50(428)	GOST 6651-94	-50 to 150	-50 to 150	0.17	0.13	0.17		
Cu100(428)	GOST 6651-94	-50 to 150	-50 to 150	0.12	0.09	0.12		
Ni120(672)	Edison curve #7	-100 to 260	-100 to 260	0.07	0.05	0.07		
Ni100(618)	DIN 43760	-100 to 260	-100 to 260	0.08	0.06	0.08		

#### **ORDERING INFORMATION**

Model Number

ADT221A	
ADT222A	
ADT223A	

Accessories (included)								
9816-X	110V/220V external power adapter	1 pc						
9712	Chargeable Li-ion battery	1 pc						
9022	Test leads	2 sets(4 pcs)						
9020	Short circuit cable	1 sets(2 pcs)						
9060	Pressure module connection cable (only for 222A & 223A)	1 pc						
	Manual	1 pc						
	NIST traceable calibration certificate							

<b>Optional Accessories</b>	
Model number	Description
ADT160A (only for 222A & 223A)	Intelligent Digital Pressure Modules
9060 (only for 222A & 223A)	Pressure module connection cable
9050	USB to RS232 (DB-9 Male) Adapter
9050-EXT	RS 232 (DB9/M) extension cable, 9 feet
9080	Cable kit (including TC plug, compensation cable, S,R,B,K,J,T,E,N)
9712	Spare chargeable Li-ion battery for multifunction calibrator
9816	110V/220V external power adapter for ADT22X and ADT672 calibrator
9906	Carrying case for multifunction calibrator
9510	Additel/Cal Task management software for multifunction calibrator

\* Additel/Land software can be downloaded for free at www.additel.com

## Additel 160A Intelligent Digital Pressure Modules

- Pressure ranges to 60,000 psi (4,200 bar)
- Precision accuracy to 0.005%RD + 0.005%FS
- Pressure measurement accuracy of 0.02% FS
- Fully temperature compensated accuracy



Distributor Indonesia

PT TRIWI PUTRA JAYA



#### **OVERVIEW**

Gauge pressure

Differential pressure

With advanced microprocessor technology and state-of-the-art silicon pressure sensors, the Additel 160A series Intelligent Digital Pressure Module (IDPM) provides an accurate, reliable, and economic solution for wide range of pressure applications. It is loaded with functionality and remarkably easy to use. In order to reach the best performance, every silicon pressure sensor in the module has been specially aged, tested and screened before assembly. Designed as external pressure module for Additel 760 automatic handheld pressure calibrator, Additel 761 automated pressure calibrator and Additel 222A, Additel 223A and Additel 780 calibrators, the Additel 160A IDPM is unmatched in performance and reliability.

#### **FEATURES**

- Precision sensor measurement accuracy to 0.005%RD + 0.005%FS
- Gauge pressure measurement accuracy of 0.02% FS
- Absolute Pressure measurement accuracy of 0.1% FS
- Pressure ranges to 60,000 psi (4,200 bar)
- Advanced temperature compensation
- NIST traceable calibration and data included

#### PRESSURE RANGE

Differe	Differential Pressure								
P/N	Pressure	e Range <sup>[1]</sup>	Media	Accuracy	Burst	Static			
F/IN	(inH <sub>2</sub> 0)	(mbar)	Media	(%FS)	Pressure	Pressure Range			
DP1	±1	±2.5	G	0.05 <sup>[2]</sup>	100×	±10 psi			
DP2	±2	±5.0	G	0.05 <sup>[2]</sup>	100×	±10 psi			
DP5	±5	±10	G	0.05 <sup>[2]</sup>	50×	±10 psi			
DP10	±10	±25	G	0.05 <sup>[2]</sup>	20×	±10 psi			
DP20	±20	±50	G	0.05	20×	±10 psi			
DP30	±30	±75	G	0.05	20×	±10 psi			
DP50	±50	±160	G	0.05	3×	±10 psi			
DP150	150 ±150 ±350	G	0.02	3×	50 psi				
DP300	±300	±700	G	0.02	3×	50 psi			

[1] FS specification applies to the span of the range. Accuracy includes 1 year stability.

[2] 0.05%FS accuracy (incl 6 months stability). One year accuracy is 0.05%FS calibration accuracy combined with 0.05%FS one year stability.

Gauge Pressure <sup>[1]</sup>									
P/N	Pressur	e Range	Media	Accuracy(%FS)	Burst				
F/IN	(psi)	(bar)	[2]	Accuracy(/or 3)	Pressure				
V15	-15	-15 -1.0		0.02	3×				
GP2	2 2 0.16	G	0.05	3×					
GP5	5	0.35	G	0.05	3×				
GP10	10	0.7	G	0.02	3×				
GP15	15	1.0	G	0.02	3×				
GP30	30	2.0	G	0.02	3×				
GP50	50	3.5	G,L	0.02	3×				
GP100	100	7.0	G,L	0.02	3×				
GP150	150	10	G,L	0.02	3×				
GP300	300	20	G,L	0.02	3×				
GP500	500	35	G,L	0.02	3×				
GP600	600	40	G,L	0.02	3×				
GP1K	1,000	70	G,L	0.02	3×				
GP2K	2,000	140	G,L	0.02	3×				
GP3K	3,000	200	G,L	0.02	З×				
GP5K	5,000	350	G,L	0.02	З×				
GP10K	10,000	700	G,L	0.02	2×				
GP15K	15,000	1,000	G,L	0.05	2x				
GP20K	20,000	1,400	G,L	0.05	1.5x				
GP25K	25,000	1,600	G,L	0.1	1.5x				
GP30K	30,000	2,000	G,L	0.1	1.5x				
GP36K	36,000	2,500	G,L	0.1	1.5x				
GP40K	40,000	2,800	G,L	0.1	1.35x				
GP50K	50,000	3,500	G,L	0.1	1.2x				
GP60K	60,000	4,200	G,L	0.1	1.1x				

[1]. Sealed gauge pressure for above 1000 psi

[2]. G=Gas, L=Liquid

•

54



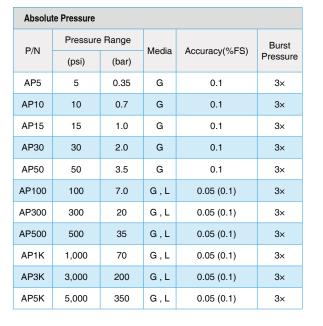
#### **SPECIFICATIONS**

Precision Quartz Sensors <sup>[1]</sup> - Absolute Pressure							
P/N	Pressure Range		Marila		Pressure Rating		
P/N	psia	bar.a	Media	Accuracy	Burst	Over Pressure	
AP45Q	0 to 45	3.0	G	0.005% rdg + 0.005% FS	Зx	1.2x	
AP100Q	0 to 100	7.0	G	0.005% rdg + 0.005% FS	Зх	1.2x	
AP300Q	0 to 300	20	G	0.005% rdg + 0.005% FS	Зx	1.2x	
AP400Q	0 to 400	28	G	0.005% rdg + 0.005% FS	Зх	1.2x	
AP500Q	0 to 500	35	G	0.005% rdg + 0.005% FS	Зх	1.03x	
AP1KQ	0 to 1,000	70	G	0.005% rdg + 0.005% FS	Зх	1.1x	
AP2KQ	0 to 2,000	140	G	0.005% rdg + 0.005% FS	Зx	1.1x	
AP3KQ	0 to 3,000	200	G	0.005% rdg + 0.005% FS	Зх	1.1x	
AP6KQ	0 to 6,000	400	G,L	0.01% FS	Зх	1.2x	
AP10KQ	0 to 10,000	700	G,L	0.01% FS	2x	1.2x	
AP15KQ	0 to 15,000	1,000	G,L	0.01% FS	2x	1.2x	
AP20KQ	0 to 20,000	1,400	G,L	0.01% FS	2x	1.2x	
AP30KQ	0 to 30,000	2,000	G,L	0.02% FS	1.5x	1.1x	
AP40KQ	0 to 40,000	2,800	G,L	0.02% FS	1.5x	1.1x	

[1] Contact Additel for other range options.

Compound Pres	Compound Pressure						
P/N	Pressure Range		Media	A	Pressur	Pressure Rating	
P/N	psig	bar.g	wedia	Accuracy	Burst	Over Pressure	
CP2	±2	±0.16	G	0.05% FS	Зх	1.2x	
CP5	±5	±0.35	G	0.02% FS	Зx	1.2x	
CP10	±10	±0.7	G	0.02% FS	Зх	1.2x	
CP15	±15	±1.0	G	0.02% FS	Зх	1.2x	
CP30	-15 to 30	-1 to 2.0	G	0.02% FS	Зх	1.2x	
CP50	-15 to 50	-1 to 3.5	G	0.02% FS	Зх	1.2x	
CP100	-15 to 100	-1 to 7.0	G,L	0.02% FS	Зх	1.2x	
CP300	-15 to 300	-1 to 20	G,L	0.02% FS	Зх	1.2x	
CP500	-15 to 500	-1 to 35	G,L	0.02% FS	Зх	1.2x	
CP600	-15 to 600	-1 to 40	G,L	0.02% FS	Зх	1.2x	
CP1K	-15 to 1,000	-1 to 70	G,L	0.02% FS	Зх	1.2x	
CP2K	-15 to 2,000	-1 to 140	G,L	0.02% FS	Зх	1.2x	
СРЗК	-15 to 3,000	-1 to 200	G,L	0.02% FS	Зх	1.2x	
CP5K	-15 to 5,000	-1 to 350	G,L	0.02% FS	Зх	1.2x	
CP10K	-15 to 10,000	-1 to 700	G,L	0.02% FS	2x	1.2x	



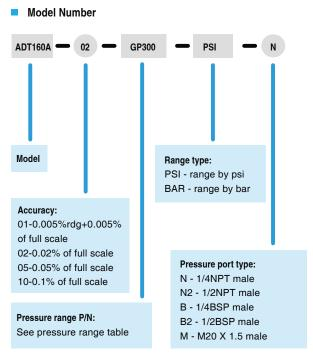


#### **Barometric Pressure**

P/N	Pressure Range		Media	Accuracy	Burst
	Low	High	weula	Accuracy	Pressure
BP	60 kPa	110 kPa	G	40 Pa	З×

Additel 223A with ADT160A Pressure Module

#### **SPECIFICATIONS**



#### Accessories included NIST Traceable Calibration Certificate

#### Optional Accessories

Model number	Description	Picture	
9060	Pressure module connection cable		

	Standard Accuracy			Precision Accuracy		
	СРХХХ	DPXXX	GPXXX	AP3KQ AP1KQ	AP100Q	
Temperature compensation	-10°C to 50°C (14°F to 122°F)		0°C to 50°C (32°F to 122°F)			
Operating temperature	-10°C to 50°C (14°F to 122°F)		0°C to 50°C (32°F to 122°F)			
Storage temperature	-20°C to 70°C (-4°F to 158°F)		-20°C to 70°C (-4°F to 158°F)			
Relative humidity	95% RH		95% RH			
Pressure connections (for external use only)	1/4NPT, 1/2NPT, 1/4BSP, 1/2BPS, M20x15		1/4NPT, 1/2NPT, 1/4BSP, 1/2BSP, M20x15			
Enclosure (for external use only)	SS enclosure		SS enclosure			
Dimensions (Dia x H)	33 mm x 123 mm (1.3" x 4.84")			44 mm x 220mm (1.7" x 8.7")	60 mm x 190 mm (2.4" x7.5")	
Weight	0.4 kg (0.99 lb)		0.8 kg (1.8 lb)	1.2 kg (2.6 lb)		
Warranty 1 Year		1 Year	1 Year			



#### Phone: 714-998-6899 Fax: 714-998-6999 Email: sales@additel.com

#### **Corporate Headquarters**

2900 Saturn Street #B Brea, CA 92821, USA

European Office

Holkebjergvej 79 5250 Odense, Denmark

#### Salt Lake City Office

1364 West State Rd Suite 101 Pleasant Grove, UT, 84062, US/

Asia Office

Bldg 5, No. 3 Fengxiu Middle Rd Haidian, Beijing 100094, China



